### P1 KEEP UP / TAKE DOWN

- ALL January/February promotional signage should be BLUE.

- P1 time frame: 1/4- 2/28

 White permanent & Drive Thru signs should stay up: Bait pricing, keep door closed, restroom signs, fountain rings, ICE pricing & propane headers.



#### **REMOVE ALL RED SIGNS**





#### DISPLAY BLUE SIGNS







- 1. ALL RED Building Snap locks
- 2. ALL RED Pump Bollard Snap locks
- 3. ALL RED Pump topper + Extender combo
- 4. FRONT DOOR WELCOME SIGNS
- 5. Restroom decals
- 6. RED Front Door statics

1. Building Snap locks



3. Pump Toppers & Extenders



2. Pump Bollard Snap locks



4. REMOVE CURRENT WELCOME SIGNS



5. Restroom decals



6. RED front door statics





1 3 FOR Bot RED MAL



- 1. ALL RED COOLER TICKLERS
  - 1. \*ALL COOLER TICKLERS SHOULD COME DOWN DUE TO PRICE CHANGES!
- 2. ALL RED COFFEE INSERTS
- 3. ALL RED COUNTERMATS
- 4. ALL RED SHELF WOBBLERS
- 5. RED POS HEADER
- 6. RED SHIPPER STICKERS/WOBBLERS










### KEEP UP

White permanent signs should stay up:

- Keep door closed
- Restroom signs
- Fountain rings
- Propane Headers
- Ice frames
- Drive Thru Signage
- Friendly Dog DARK BLUE menu decals




AND WORKSTOPPONE		
- AT088	#04#1	1
Res Trees	0.481-10708	and Street College
-		24
bearing .	548-1076	284.50
handler	2.000	-









FRONT DOOR STRIKERS - TO REPLACE FRONT DOOR STATICS



#### **NEWPORT SIGN STORES:**

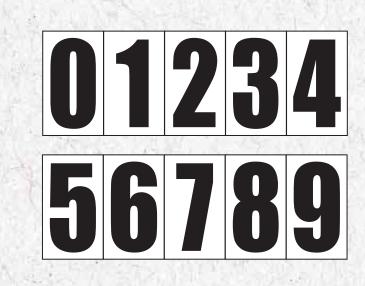
2, 6, 7, 16, 17, 18, 20, 25, 38, 40, 41, 42, 48, 49, 52, 58, 59, 201, 204, 206, 209, 225

#### **MARLBORO** SIGN STORES:

12, 14, 15, 19, 21, 22, 23, 27, 29, 31, 32, 33, 34, 35, 36, 37, 39, 43, 44, 45, 46, 47, 50, 53, 54, 55, 56, 57, 208, 210, 215, 216, 217, 218, 219, 220, 221, 222, 223, 224







CIGARETTE CHANGEABLE STATIC- PEEL THE BACK CAREFULLY AND PLACE ON WINDOW.

**NUMBER SETS - 0-9** - PEEL BACK OFF OF NUMBER AND PLACE CAREFULLY IN CORNER MARKS IN WHITE PRICE BOX. PRICING WILL COME FROM CORPORATE





**BUILDING SNAPLOCKS** - OPEN SNAPLOCK FRAME AND REMOVE OLD SIGN, REPLACE WITH NEW SIGN AND SNAP FRAME CLOSED.

**NUMBER SETS - 0-9** - PEEL BACK OFF OF NUMBER AND PLACE CAREFULLY IN CORNER MARKS IN WHITE PRICE BOX. PRICING WILL COME FROM CORPORATE





# 0123456789

**PUMP BOLLARD SNAPLOCK 28X44 -** REPLACE INSERTS WITH NEW PROMOTIONS. PLACE ONE SIGN IN EACH FRAME. PLEASE NOTE THAT THESE WILL BE NEAR THE PUMPS.

**NUMBER SETS - 0-9** - PEEL BACK OFF OF NUMBER AND PLACE CAREFULLY IN CORNER MARKS IN WHITE PRICE BOX. PRICING WILL COME FROM CORPORATE





















**PUMPTOPPER EXTENDERS -** REMOVE OLD PUMPTOPPERS & PLACE EXTENDER IN FRAME. REFER TO PACKING SLIP FOR APPROPRIATE SIZE.

**PUMPTOPPER -** REMOVE OLD PUMPTOPPERS & PLACE PUMPTOPPER IN FRAME. REFER TO PACKING SLIP FOR APPROPRIATE SIZE.

PT EXTENDER COMBO - REPLACE OLD INSERT WITH NEW INSERT. DO NOT REMOVE FUEL BRAND INSERTS!

NUMBER SETS - 0-9 - PEEL BACK OFF OF NUMBER AND PLACE CAREFULLY IN CORNER MARKS IN WHITE PRICE BOX. PRICING WILL COME FROM CORPORATE



#### P1 MONTHLY PLANOGRAM



**TRIANGLE BOLLARD -** WRAP AROUND BOLLARD AND CONNECT VELCRO ON EDGES TOGETHER

#### P1 MONTHLY PLANOGRAM





**WOBBLERS -** PEEL BACKING OFF OF DOUBLE STICK TAPE AND APPLY TO TRACK NEAR APPROPRIATE PRODUCT.

WOBBLERS ARE TO BE PLACED ON THE PRICE RAIL IN FRONT OF THE PRODUCT BEING PROMOTED.









**COFFEE INSERTS -** PLACE NEW SIGN INTO FRAME NEAR COFFEE STATION.





**POS HEADER 11X4** - PEEL ADHESIVE OFF OF T-CLIP AND ATTACH TO TOP OF REGISTER MONITOR



COUNTER MAT - PEEL BACKING OFF & SLOWLY APPLY TO COUNTER. MAKE SURE TO SMOOTH FROM CENTER OUT TO THE EDGES.

MAT IS TO BE PLACED AT EACH REGISTER IN THE DESIGNATED CUSTOMER TRANSACTION AREA.



**5IN BULLSEYE** - PEEL OFF BACK AND PLACE AT EYE LEVEL IN THE CENTER OF THE COOLER DOOR. ENSURE ALL 5 INCH BULLSEYES ARE PLACED AT THE SAME HEIGHT ACROSS ALL COOLER DOORS.

ENERGY CLUB PROMO - ENERGY COOLER DOOR NEW DEALS PROMO - ISOTONICS COOLER DOOR + 3 BEER DOORS DIP CLUB - BEER CAVE DOOR OR BEER DOOR & COKE COOLER DOOR CANDY SHARE CLUB - PEPSI COOLER DOOR 5 HOUR ENERGY CLUB- WATER COOLER DOOR



**5X3 STATIC** - PEEL OFF BACK & PLACE IN FRONT OF APPROPRIATE PRODUCT.

COFFEE - CLOSED HOT CASE -GLASS 200Z FOUNTAIN - CLOSED HOT CASE -GLASS











**CHANNEL STRIP 3 X 1.25** - SLIDE INTO SHELF TRACK IN FRONT OF ALL EBT ELIGIBLE PRODUCTS THROUGHOUT THE STORE






## 0123456789

**CEILING DANGLER**- HANG DANGLER IN CENTER STORE CEILING. MARLBORO OR NEWPORT - CASHIER CEILING \*CANNOT BE OVER OR INFRONT OF BACK BAR!

**NUMBER SETS - 0-9** - PEEL BACK OFF OF NUMBER AND PLACE CAREFULLY IN CORNER MARKS IN WHITE PRICE BOX. PRICING WILL COME FROM CORPORATE





**CONTOUR AISLE VIOLATOR** - PLACE IN CLIP AND SLIDE INTO SHELF TRACK IN FRONT OF APPROPRIATE PRODUCT. CANDY SHARE CLUB - CENTER STORE NEW DEALS NEW LOOK - 2 PER AISLE + 2 IN THE CANDY SECTION















**FRONT FACING VIOLATOR** - ATTACH TO THE FRAME AROUND THE TRANSLITE (NOT THE TRANSLITE ITSELF) SO THAT IT DANGLES APPROPRIATELY

COFFEE CLUB - COFFEE AREA FOUNTAIN CLUB - FOUNTAIN AREA ICEE CLUB - ICEE AREA